

representing the recording industry worldwide





METHODOLOGY

INTRODUCTION

A GLOBAL SNAPSHOT OF MUSIC EI

AUDIO STREAMING CONTINUES TO

ARTIFICIAL INTELLIGENCE ENTERS

AT HOME, AT WORK, AT PLAY - MU

MUSIC FANS ARE ENGAGING WITH

THE MOST POPULAR GENRES AROL

RADIO AND MUSIC

FANS STILL WANT TO BUY MUSIC

UNLICENSED MUSIC IS STILL AN IS

COUNTRY FOCUS:

China India Indonesia Nigeria Philippines Saudi Arabia UAE Vietnam



About IFPI

IFPI is the voice of the recording industry worldwide, representing over 8,000 record company members across the globe. We work to promote the value of record music, campaign for the rights of record producers and expand the commercial uses of record music around the world.

Insight and Analysis

insight@ifpi.org +44 (0) 20 7878 7900

	4
	5
NGAGEMENT IN 2023	6
RESONATE	8
S THE STAGE	10
JSIC SOUNDTRACKS OUR LIVES	12
MUSIC IN MORE WAYS	14
UND THE WORLD	16
	18
	20
SSUE	22
	24
	25
	26
	27
	28
	29
	30

31

METHODOLOGY

IFPI's Engaging with Music 2023 explores the ways that people listen to, discover, and engage with music around the world. It is the largest music-focused consumer study worldwide.

The study was carried out amongst a demographically representative sample of the online population aged 16-64 in the following territories: Argentina, Australia, Brazil, Canada, France, Germany, Italy, Japan, Mexico, Netherlands, New Zealand, Poland, South Africa, South Korea, Spain, Sweden, UK and USA. The study was also conducted amongst a representative sample of 16-44-year-olds in China, India, Indonesia, Nigeria, Philippines, Saudi Arabia, UAE, and Vietnam. As in previous years, results from China and India are not included in 'global' figures cited in this report as the size of these countries would have a considerable impact on the weighted average figures used. Results from Indonesia, Nigeria, Philippines, Saudi Arabia, Vietnam, and UAE are not included in global figures to ensure long-term trending remains accurate. Case studies for all countries not included in the 'global' figures are provided at the end of this report.

In total, over 43,000 internet users were surveyed with higher numbers of respondents in larger markets. Varied samples of between 1,100 and 4,000 respondents per market were set in accordance with online population size and demographic structure, as determined by the latest census data in each territory. This ensured that a standard error of between +/- 1.55% to +/- 2.95% was achieved throughout the data at a 95% confidence level. Study design, construction, and analysis was conducted by IFPI with fieldwork organised by AudienceNet.

Totals for charts in this report may not add up to 100% where relevant because of rounding.

The 26 countries surveyed accounted for 91.2% of global recorded music market revenues in 2022.

Fieldwork took place between August and October 2023.

Introduction

Engaging with Music is the biggest study of its kind. A unique snapshot of how fans around the world – over 43,000 in 26 countries – discover, listen to, and engage with the music that is so integral to their lives.

The report shines a light on how the work and energy of record companies and their industry partners has given artists more opportunities than ever to find audiences. It captures the ways in which this activity has been embraced by fans, who are discovering and engaging with more music in an increasing number of ways.

This year, for the first time in a report of this scale, we see global music fans giving their response to the new opportunities and threats brought by artificial intelligence to music. They express the huge value they place in the importance of human creativity and the belief that music should not be used to train AI systems without authorisation.

The powerful effect of music on our mental health and broader wellbeing is being increasingly recognised, and even prescribed in some countries. The 2023 report reminds us of just how much support music can give people in their lives.

We also see an increasing enthusiasm from fans for their own country's genres and artists, alongside pride and support when their "local" genres receive worldwide interest from today's streaming generation.

Music piracy is still very much an issue, with stream ripping and the use of illegal mobile apps among the leading causes for concern. This illegal activity has a severe and direct impact on royalties which should be returning to those investing in and creating music. We will continue to work with governments and the wider music industry to ensure the most secure digital environment possible for music creators and fans alike.

We hope you enjoy reading this 2023 report and the authoritative insights it provides on the diverse, dynamic, and incredibly exciting world of music.

Frances Moore Chief Executive, IFPI

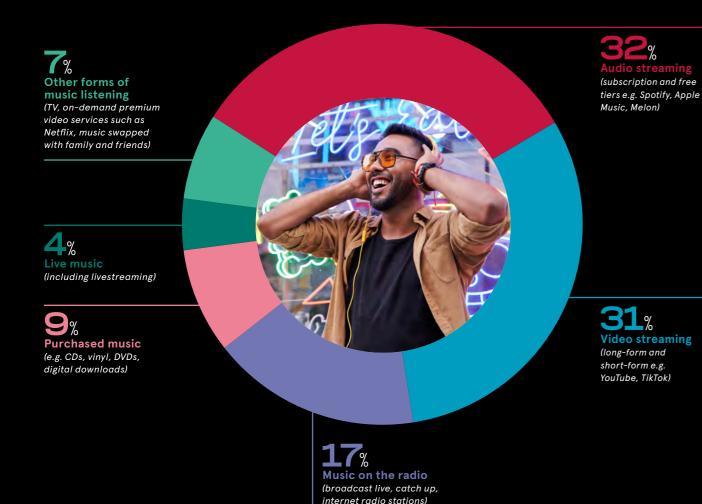


A global snapshot of music engagement in 2023

Based on the biggest piece of research of its kind - across 26 of the world's leading music markets - Engaging with Music is a global insight into the ways fans interact with music and the enormous role it plays in their lives.

THE MUSIC ENGAGEMENT MIX

How all the hours that people spend engaging with music break down between different methods.





LISTEN TO MUSIC USING SUBSCRIPTION **AUDIO STREAMING**





 $\mathbf{\Omega}$

OF PEOPLE SAY MUSIC IS IMPORTANT TO THEIR MENTAL HEALTH



SAY IT IS IMPORTANT TO THEM THAT THEY CAN ACCESS MUSIC THAT COMES FROM ANYWHERE IN THE WORLD


IFPI ENGAGING WITH MUSIC

Listening time based on core 18 countries



nurs

TIME SPENT LISTENING TO MUSIC EACH WEEK (UP FROM 20.1 HOURS IN 2022)



ON AVERAGE:

People use



different methods to engage with music

People listen to



different genres of music



OF PEOPLE WITH AWARENESS OF AI'S MUSIC CAPABILITIES AGREE THAT AI SHOULD NOT BE USED TO CLONE **OR IMPERSONATE ARTISTS** WITHOUT AUTHORISATION







Audio streaming continues to resonate

The global audio streaming market continues to grow, led by subscription audio streaming, allowing global audiences to access and discover great music.

THE TOP THREE REASONS

why people subscribe to a music streaming service focus on uninterrupted and on-demand access to the millions of licensed tracks available:

listen to music through

ad-supported)

licensed audio streaming

services (subscription and

growth in time spent listening

to music on subscription audio streaming services. which reaffirms music fans' strong

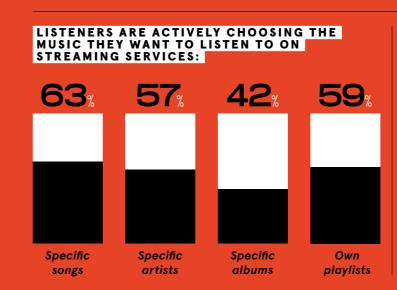
attraction to streaming

	THE USE OF SUB HIGHEST IN YOU
	16-24
	25-34
	35-44
	45-54
	55-64
	(In the last month)

THE TOP 5 COUNTRIES MOST ENGAGED WITH PAID SUBSCRIPTION:



(In the last month)




O1 No adverts interrupting the music

02 I can listen to what I want when I want

@3 Access to millions of songs

SCRIPTION AUDIO STREAMING IS NGER DEMOGRAPHICS:



MUSIC FANS ENJOY THE ABILITY TO CHOOSE FROM THE MILLIONS OF LICENSED TRACKS AVAILABLE ON STREAMING SERVICES:

When I want to listen to a piece of music, I know I will be able to find it on the music services l use

It is easy to listen to music wherever I am and whatever I am doing

I am satisfied with the amount of recorded music available to me and how easily I can access it



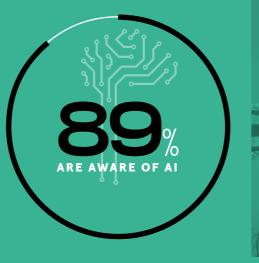




Artificial intelligence enters the stage

HIGH AWARENESS OF AI:

There is already good awareness of AI



For fans aware of Al's capabilities:

AUTHORISATION FOR THE USE OF MUSIC IS SEEN AS EXTREMELY IMPORTANT:



THINK THAT AN ARTIST'S MUSIC OR VOCALS SHOULD NOT BE USED OR INGESTED BY AI WITHOUT PERMISSION







agree that Al should not be used to clone or impersonate artists without authorisation

FANS ALSO RECOGNISE THE NEED TO SET RULES FOR AI SYSTEMS:

agree there should



At home, at work, **MUSIC** soundtracks our lives

On average, people engage in 8 different activities while listening to music (rising to 12 among 16-24 year olds).

TOP INDIVIDUAL ACTIVITIES



MUSIC PLAYS A CORE ROLE IN OUR MENTAL AND PHYSICAL WELL-BEING:





SAY MUSIC HELPS THEM RELAX AND COPE WITH STRESS



(4

SOUTH AFRICA

This is also particularly high among Millennials





OF PEOPLE SAY THE WOULD LIKE TO LISTEN TO MUSIC TO

MUSIC fans are engaging in more ways

14

Fans are taking advantage of a growing number of ways to engage with music.

OF PEOPLE THINK THERE ARE MORE WAYS TO LISTEN TO MUSIC THAN EVER

> of 55-64 year olds believe this to be the case

FANS ARE EXCITED TO DISCOVER THE ENORMOUS RANGE OF ARTISTS AND NEW MUSIC THAT IS RELEASED EACH WEEK ACROSS A WIDE VARIETY OF FORMATS:



THE TOP FOUR WAYS IN WHICH 16-24S ENGAGE WITH MUSIC EVERY DAY:





Short-form video



This figure is higher in older generations who have experienced the growth and evolution of music listening habits





FANS ARE ALSO DISCOVERING OLDER MUSIC THAT IS NEW TO THEM:



80%

of gamers listen to music while they play

54%

Music is central to 54% of all the time spent watching videos on short form video apps

36%

of people say they had watched a music livestream, such as a concert, in the last month



of people have watched a music-focused TV show or film in the last month







Radio

The most popular genres around the world

Across 43,000 respondents in 26 countries, over 700 different genres were named by people as the music they typically listen to including Accordion, Kannywood and Zarzuela – reflecting the rich and diverse music landscape fans now enjoy around the world.

TOP 10 FAVOURITE GENRES GLOBALLY:	LOCAL GENRES ARE INCREASINGLY IN COUNTRIES AROUND THE WORLI Below are percentages of music fans from diff	
Ø1 Pop	who listen to the listed	local genre.
02 Rock	FRANCE	Variétés franç
Ø3 Hip−Hop⁄Rap	ITALY	Italia
⊘4 Dance / Electronic	JAPAN	
05 Latin	NIGERIA	Afro
Ø6 R&B	SOUTH AFRICA	Ama
07 Classical / Opera		
Ø8 Country	SOUTH KOREA	
⊘9 Soundtracks	PHILIPPINES	
1Ø Reggae	SAUDI ARABIA	

HERE ARE JUST SOME OF THE 700+ GENRES IDENTIFIED As being enjoyed by music fans all over the world:



16

Y POPULAR .D:

tanejo 40%

caises 49%

an pop 46%

J-pop 65%

beats 64%

apiano 42%

K-pop 61%

OPM 61%

Khaliji 37%

say it is important that

they can access music from anywhere in the world. Amongst 16–24s, it's 65%

52%

say music gives them a sense of social and cultural identity

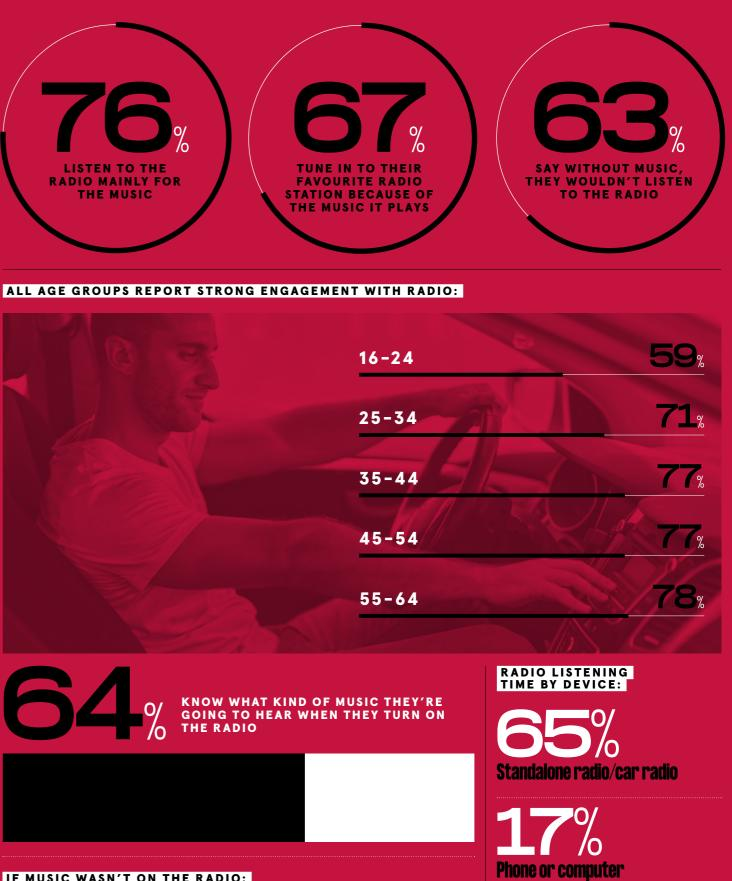
55%

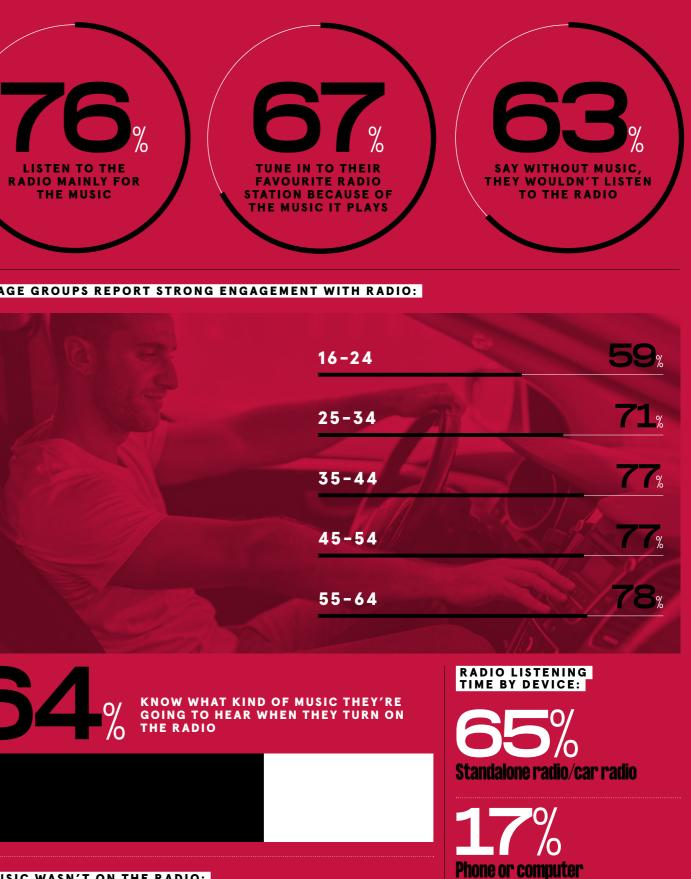
are proud when an artist from their country is globally successful



Radio and MUSIC

Music continues to drive the popularity of radio.









IF MUSIC WASN'T ON THE RADIO:



OF RADIO LISTENERS WOULD THEN SEEK MUSIC ELSEWHERE, MOST OFTEN THROUGH SUBSCRIPTION STREAMING SERVICES

IFPI ENGAGING WITH MUSIC







Smartspeaker

Fans still want to buy music

Demand for physical products remains strong.





ON CASSETTE


PURCHASED VINYL IN THE LAST MONTH

THE MOST POPULAR GENRES AMONGST VINYL PURCHASERS ARE:



IN THE LAST MONTH





Hip-Hop / **ka**r

THE MOST COMMON REASONS PEOPLE BUY VINYL ARE:

l like collecting vinyl records

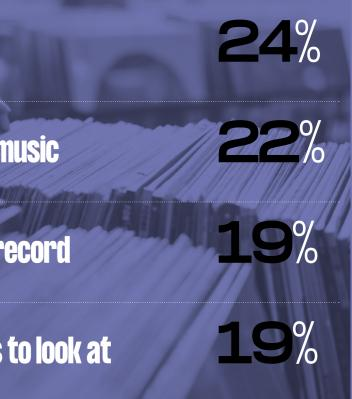
I like physically owning my own music

I like the ritual of playing a vinyl record

I like having the physical records to look at

IFPI ENGAGING

WITH MUSIC



Unlicensed **music is still** an issue

Unlicensed music continues to restrain a healthy music ecosystem, diverting fans away from those who invest in and create it. Almost 29% reported using illegal or unlicensed methods to download and listen to music.

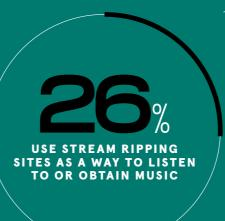




WHAT IS STREAM RIPPING?

Stream ripping is the illegal practice of creating a downloadable file from content that is available to stream online


IT IS NOW THE MOST PREVALENT FORM OF ONLINE MUSIC COPYRIGHT INFRINGEMENT







OF 16-24s



17

HOURS SPENT LISTENING TO MUSIC EACH WEEK: 27

96% Use licensed audio streaming 87% Agree human creativity is essential in the creation of music 53% **Discover a new artist or music weekly** 75% Said music is important to their mental health Use unlicensed or illegal ways to listen to music

TOP GENRES 01 C-pop 02 Pop 03 Anime / Anisong 04 **Classical** / Opera 05 **Cantonese** / Guangdong Music 06 **Soundtracks** 07 **Chinese Folk** Music 08 **Easy Listening** 09 Dance / EDM 10 K-pop

9.5

75%

COUNTRY FOCUS:



Use licensed audio streaming Agree human creativity is essential in the creation of music Discover a new artist or music weekly Said music is important to their mental health Use unlicensed or illegal ways to listen to music

11 Δ HOURS SPENT LISTENING TO MUSIC EACH WEEK: 24

80

94[%] 84% **74**% **76**% **74**%

GENRES 01

ΤΟΡ

Bollywood (modern)

02 Bolluwood New Age

(2000-2020)

03 Bollywood (classic)

04 Bolluwood Coming of Age (80s, 90s)

05 **Indian Pop**

06 Hip-Hop / Rap

07 Dance / EDM

08 Bolluwood Retro

09 Punjabi

10 **Religious** Music

26

Indonesia

10.3 NOTERADO

JISNW

HOURS SPENT LISTENING TO MUSIC EACH WEEK:

283

Use licensed audio streaming	89%
Agree human creativity is essential in the creation of music	87%
Said music is important to their mental health	74 %
Use unlicensed or illegal ways to listen to music	66%

TOP GENRES 01 Pop 02 K-pop 03 Religious Music **Ø**4 Indonesian **City Pop** 05 Hip-Hop / Rap 06 Dangdut 07 Dance / EDM 08 Rock 09 Jazz 10 Acoustic

COUNTRY FOCUS:



Use licensed audio streaming Agree human creativity is essential in the creation of music Discover a new artist or music weekly Said music is important to their mental health Use unlicensed or illegal ways to listen to music



93% 94% 62% 86% 76% ΤΟΡ GENRES 01 Нір-Нор 02 **Afrobeats** 03 Gospel 04 Pop 05 **Christian** Music 06 Amapiano 07 R&B 08 African 09 **Blues** 10 Reggae

28

Philippines

HOURS SPENT LISTENING 28.

88% Use licensed audio streaming Agree human creativity is essential in the creation of music Said that music helps them relax and cope with stress 88% Said music is important to their mental health Use unlicensed or illegal ways to listen to music

TOP GENRES 01 Pop 02 OPM 03 Acoustic 04 R&B 05 Hip-Hop 06 K-pop 07 Tagalog 08 **Easy Listening** 09 Reggae 10 P-pop

89%

90%

62%

COUNTRY FOCUS:

Saudi Arabia

Use licensed audio streaming Agree human creativity is essential in the creation of music **Discover a new artist or music weekly** Said music is important to their mental health Use unlicensed or illegal ways to listen to music

11 HOURS SPENT LISTENING TO MUSIC EACH WEEK: 27.2

82% 82% 68% **59**% 76%

ΤΟΡ GENRES 01 Khaliji 02 Pop 03 **Classical** / Opera 04 **Islamic Music** 05 Shaabi 06 Iraqi 07 Hip-Hop 08 Rock 09 **Egyptian Pop** 10 Lebanese

TOP GENRES 01 Religious Music 02 Pop **Ø3** Classical / Opera 04 Нір-Нор 05 Khaliji 06 Bollywood 07 Rock Ø8 Shaabi

09

1⊘ Latin

Dance / EDM

COUNTRY FOCUS:

Vietnam

Use licensed audio streaming

Agree human creativity is essential in the creation of music 85%Said music is important to their mental health Use unlicensed or illegal ways to listen to music

HOURS SPENT LISTENING TO MUSIC EACH WEEK:

Use licensed audio streaming	89%
Agree human creativity is essential in the creation of music	86%
Discover a new artist or music weekly	73%
Said music is important to their mental health	71 %
Use unlicensed or illegal ways to listen to music	77%

Nerade 10.1 HOURS SPENT LISTENING TO MUSIC EACH WEEK:

89% 77% 66%

ΤΟΡ GENRES 01 V-pop 02 Нір-Нор 03 **Ballad** 04 Dance / EDM 05 K-pop 06 Bolero 07 Acoustic **Ø**8 Lo-fi / Lofi)9 Ambient / **Chill-out**

10 Soundtracks

